

Covid-19 response

Approach reference document

27 March 2020 Issue **1**

Latest status and approach



3

Top level status – Broadband and Voice

All work remains subject to resource and skills availability and will follow the shared priority principles where/if needed

Area	Status	Latest change
Field provisioning	 Engineer will attempt to provide the service by working in the network and close the job if successful If unable to provide service externally, the engineer will only go to the premises if it is a Critical Network Infrastructure (CNI)¹/welfare/′Covid-19 At Risk'² end customer without mobile/phone/broadband If not a CNI/welfare/at risk end customer, the engineer will further the task for reappointment by Openreach for the next available appointment (note: provisioning appointment books currently pushed to June 2020) If CNI/welfare/at risk, the engineer will go to the premises and ask the end customer the '2 risk assessment questions' a) If the answer is 'yes' to either question, the job will be sent to the Openreach case management team to liaise with the CP to explore alternative solutions b) If the answer is 'no' to both questions, the engineer will enter the premises following the Openreach safety protocol to complete the job to the master socket (no extra work performed) 	24/03/20
Field repair	 Engineers will attempt to repair the service by working in the network and close the job If they are unable to fix the fault in the network, the engineer will only go to the end customer premises if the fault is appointed, AND is a Total Loss of Service (TLOS)³ If they are unable to fix the fault in the network (but the end customer is Critical Network Infrastructure (CNI)¹/welfare/'Covid-19 At Risk'², the engineer will go to the premises, if the fault is a Total Loss of Service (TLOS) If appointed and NOT TLOS or if non-appointed, the engineer will not attempt access and the fault will be closed If the fault is appointed AND the fault is TLOS, the engineer will go to the premises and ask the end customer the '2 risk assessment questions' a) If the answer is 'yes' to any of the 2 questions then the job will be furthered for reappointment by Openreach when risk has reduced b) If 'no' to both the questions, then the engineer will enter the premises following the protocol set by Openreach 	24/03/20
Desk	 Open contact channels – Damage, Welfare, DSO, FTTP, ISDN (limited service) Closed contact channels – WLR, LLU, FTTC, SOGEA, Gfast, SOGfast, Migration services Number porting - Despite a reduction in available resource at the start of the week caused by our India site closures, we have continued to operate with reduced agent numbers. We expect to be back within SLA in the early part of next week 	25/03/20

¹ See slide 13 for definition and process; ² see slides 10 and 11 for definition and process

³ Customer is unable to make or receive a call on their landline or only one-way speech is possible; or when they are unable to access the public internet on their broadband line

Top level status – Ethernet, Optical, Cablelink, DFX, PIA



All work remains subject to resource and skills availability and will follow the shared priority principles where/if needed

Area	Status	Latest change
Field provisioning	 For 'network-only' products – i.e. Cablelink, DFX, PIA – engineers will provide the service by working in the network and close the job For other products – Ethernet, Optical – engineers will first progress the work up to the end customer curtilage The engineer will then only go to the premises to complete the provisioning task if it is 'Critical Network Infrastructure (CNI) Covid-19^{1'} or a 'standard CNI' job¹ If not a CNI Covid-19 or a 'standard' CNI job, the engineer will stop at the curtilage and delay the job If a CNI Covid-19 or a 'standard' CNI job, the engineer will go to the premises and assess the risk level a) If the risk level is deemed too high, the job will be sent to the Openreach case management team to assess options with the CP b) If the risk level is deemed acceptable, the engineer will enter the premises following the Openreach and end customer safety protocol to complete the job 	27/03/19
Field repair	 For 'network-only' products – i.e. Cablelink, DFX, CL – engineers will repair the service by working in the network and close the job For other products – i.e. Ethernet, Optical – engineers will attempt to repair the service by working in the network and close the job if successful If they are unable to fix the fault in the network, the engineer will go to the premises and assess the risk level a) If the risk level is too high, the job will be sent to the Openreach case management team to assess options with the CP b) If the risk level is acceptable, the engineer will enter the premise following the Openreach and end customer safety protocol to complete the job 	24/03/20
Desk	1. All Customer Service contact channels remain open	24/03/20

By product/journey status



Broadband and Voice - Current provision journeys

All work remains subject to resource, skills and supply availability and will follow the shared priority principles where/if needed

Product	Order Type (Openreach)	Order Type (TalkTalk)	Appointed	Orders in flight	New orders
WLR/MPF	CP to CP migrations	LLU Migrate	Ν	BAU	Accepted now, BAU
WLR/MPF	Start of stopped line / Working Line Takeover	LLU Provide Takeover	Ν	BAU	Accepted now, BAU
WLR/MPF	New Line Provide	LLU Provide New	Y	Attempted as SI, furthered if unsuccessful	Rolling 45 working day lead time
WLR	Non served premises / non standard lines		Y	Attempted as SI, furthered if unsuccessful	Rolling 45 working day lead time
SMPF	Addition of SMPF to WLR line	LLU Provide	N	BAU	Accepted now, BAU
WLR/MPF/ SMPF	ASVRs (e.g. NTE shift)	LVR/NTE Shift	Y	Attempted as SI, furthered if unsuccessful	Rolling 45 working day lead time
ISDN	New Provide		Y	Attempted, furthered if unsuccessful	Rolling 45 working day lead time
ISDN	Additional channels		Ν	BAU	Accepted now, BAU
All Products	Appointed Modify (e.g. NTE Shift)	LVR/NTE Shift	Y	Attempted, furthered if unsuccessful	Rolling 45 working day lead time
Fibre Products	Non Appointed Modify (e.g. bandwidth changes)	NGA Modify	Ν	BAU	Accepted now, BAU
SBS	SBS for TV		Y	Verbal co-op only, furthered if unsuccessful	Rolling 45 working day lead time
FTTC	FTTC SI	NGA Provide (PCP Only)	Ν	BAU	Accepted now, BAU
FTTC	FTTC MI	NGA Provide (Managed Install)	Y	Attempted as SI, furthered if unsuccessful	Accepted now, prefer to submit as SI
FTTC	FTTC SIM (where copper is NLP)	NGA Provide(Where copper is LLU Provide New)	SI=N, MI=Y	Attempted as SI, furthered if unsuccessful	Accepted now, prefer to submit as SI



Broadband and Voice - Current provision journeys

All work remains subject to resource, skills and supply availability and will follow the shared priority principles where/if needed

Product	Order Type (Openreach)	Order Type (TalkTalk)	Appointed	Orders in flight	New orders
Gfast	SIM (WLR or MPF) appointed	NGA Provide (Gfast Managed Install)	Y	Attempted as SI, furthered if unsuccessful	Rolling 55 working day lead time
Gfast	Gfast MI	NGA Provide (Gfast PCP Only)	Y	Attempted as SI, furthered if unsuccessful	Rolling 55 working day lead time1
SOGEA	SOGEA SI (migration)		N	BAU	Accepted now, BAU
SOGEA	SOGEA MI (migration)		Y	Attempted as SI, furthered if unsuccessful	Rolling 55 working day lead time
SOGEA	New Line Provide - SOGEA MI		Y	Attempted as SI, furthered if unsuccessful	Rolling 55 working day lead time
SOGfast	SOGfast MI (migration)		Y	Attempted as SI, furthered if unsuccessful	Rolling 55 working day lead time
SOGfast	New Line Provide – SOGfast MI		Y	Attempted as SI, furthered if unsuccessful	Rolling 55 working day lead time
FTTP	FTTP MI		Y	Attempting, furthering if unsuccessful	Rolling 45 working day lead time



Current repair journeys

All work remains subject to resource, skills and supply availability and will follow the shared priority principles where/if needed

Fault Type	BAU Faults	Welfare faults	COVID At Risk faults
Service working, but speeds under expected, etc.	We will attempt to fix the fault by working in the network, but will not go to the premises	Not applicable (welfare covers total loss of service)	Not applicable (COVID at risk covers total loss of service)
Intermittent broadband	·········		
Total loss of service ¹ Non-Appointed fault	We will attempt to fix the fault by working in the network, but will not go to the premises	Prioritised engineer visit. We will attempt to fix the fault by working in the network. If we cannot fix externally we will go to the customer premises, ask the 2 safety questions, if 'no' to both, we will enter following spacing and hygiene processes. If the end customer answers 'yes' to either question the Openreach desk will liaise with CP to explore alternative solutions.	
Total loss of service ¹ Appointed fault	We will attempt to fix the fault by working in the network. If we cannot fix externally we will go to the premises, ask the 2 safety questions, if 'no' to both, we will enter following spacing and hygiene processes. If the end customer answers 'yes' to either question, we will reappoint job when the risk has reduced.		

Ethernet, Optical, PIA, DFX, Cablelink - Current journeys

All work remains subject to resource, skills and supply availability and will follow the shared priority principles where/if needed



9

Provisioning

Product	Order Type	Orders in flight	New orders
Ethernet and optical	CNI Covid-19	BAU with service wrap	Accepted now, BAU with service wrap
	CNI	BAU	Accepted now, BAU
	Non-CNI	Built to curtilage	Accepted now, Built to curtilage
Cablelink	NGA	BAU	Accepted now, BAU
	Ethernet internal and external	BAU	Accepted now, BAU
PIA	NOI; Network Adjustments – Openreach/Self-serve	BAU	Accepted now, BAU
DFX	DFX	BAU	Accepted now, BAU
LLU / Access Locate	LLU, Access Locate	BAU	Accepted now, BAU

Repair

Product	Order Type	Orders in flight	New faults
Ethernet and optical	CNI Covid-19	BAU with service wrap	Accepted now, BAU with service wrap
	'Standard CNI' and non-CNI	BAU	Accepted now, BAU
Cablelink	NGA	BAU	Accepted now, BAU
	Ethernet internal and external	BAU	Accepted now, BAU
PIA	NOI; Network Adjustments – Openreach/Self-serve	BAU	Accepted now, BAU
DFX	DFX	BAU	Accepted now, BAU
LLU / Access Locate	LLU, Access Locate	BAU	Accepted now, BAU

Covid-19 At Risk process

Identifying and prioritising "Covid At Risk" end customers

We are enhancing our processes to help identify end customers that need our help the most

Based on PHE's advice, Openreach seeks to work with CPs to help identify "Covid At Risk" customers so should Openreach need to, we can prioritise these orders and faults. Please note the Openreach Welfare process remains in place and below is a supplementary process to this.

Criteria:

- The customer meets the PHE's criteria for "Covid At Risk" & equivalent for Northern Ireland, Scotland & Wales -<u>https://www.gov.uk/government/publications/guidance-on-shielding-and-protecting-extremely-vulnerable-persons-from-covid-19/guidance-on-shielding-and-protecting-extremely-vulnerable-persons-from-covid-19/guidance-on-shielding-and-protecting-extremely-vulnerable-persons-from-covid-19/guidance-on-shielding-and-protecting-extremely-vulnerable-persons-from-covid-19/guidance-on-shielding-and-protecting-extremely-vulnerable-persons-from-covid-19/guidance-on-shielding-and-protecting-extremely-vulnerable-persons-from-covid-19/guidance-on-shielding-and-protecting-extremely-vulnerable-persons-from-covid-19/guidance-on-shielding-and-protecting-extremely-vulnerable-persons-from-covid-19/guidance-on-shielding-and-protecting-extremely-vulnerable-persons-from-covid-19/guidance-on-shielding-and-protecting-extremely-vulnerable-persons-from-covid-19/guidance-on-shielding-and-protecting-extremely-vulnerable-persons-from-covid-19/guidance-on-shielding-and-protecting-extremely-vulnerable-persons-from-covid-19/guidance-on-shielding-and-protecting-extremely-vulnerable-persons-from-covid-19/guidance-on-shielding-and-protecting-extremely-vulnerable-persons-from-covid-19/guidance-on-shielding-and-protecting-extremely-vulnerable-persons-from-covid-19/guidance-on-shielding-and-protecting-extremely-vulnerable-persons-from-covid-19/guidance-on-shielding-and-protecting-extremely-vulnerable-persons-from-covid-19/guidance-on-shielding-and-protecting-extremely-vulnerable-persons-from-covid-19/guidance-on-shielding-and-protecting-extremely-vulnerable-persons-from-covid-19/guidance-on-shielding-and-protecting-extremely-vulnerable-persons-from-covid-19/guidance-on-shielding-and-protecting-extremely-vulnerable-persons-from-covid-19/guidance-on-shielding-and-protecting-extremely-vulnerable-persons-from-covid-19/guidance-on-shielding-and-protecting-extremely-vulnerable-persons-from-covid-19/guidance-on-shielding-and-protec</u>
- 2) The end customer has no working telephony and/or Broadband service* see definition below
- 3) The household does not have access to a mobile

If criteria 1,2 and 3 are met we will ask you to highlight this on the Hazard field on Provision and Hazard + Short Description fields for Repair

We also ask CPs should establish if the end customer/anyone in the household are showing symptoms. We propose 2 processes based on the answer to protect a) your customers and b) our workforce

What Openreach will do:

- · Openreach will try to provide service up to the property
- When safe to do so, we will complete the work in the home (this could be on the day if safe or a mutually agreed later date)
- If we are unable to provide service on the day we will work with you through our case management team so you are able to provide a temporary solution

* A consumer is unable to make or receive a call on their landline or only one-way speech is possible; or when they are unable to access the public internet on their broadband line



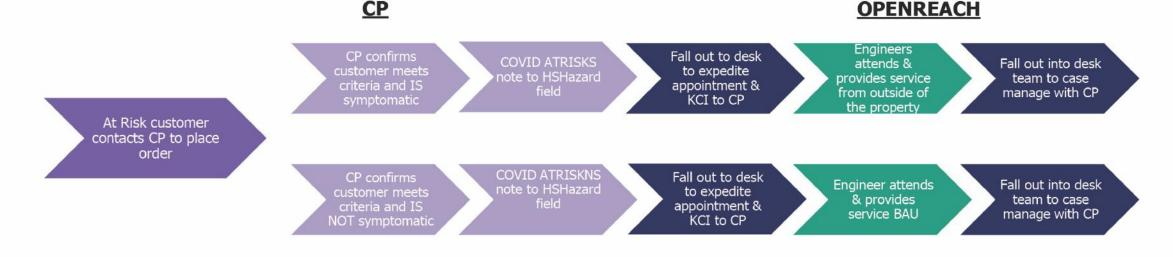






E2E high level Provision process for dealing with customers identified as Covid At Risk

We must agree how to best handle "At Risk" customers across our organisations



At Risk Criteria:

- 1) The customer meets the Public Health England criteria for "Covid Extremely Vulnerable"
- 2) The end customer has NO working telephony and/or Broadband service
- 3) The household does not have access to a mobile

Fall out process – High Risk

Field further task. Engineering Services pass to DSO to case manage

DSO contacts CP via email on a case-by-case basis CP / DSO issues alternative connectivity device ahead of reappointment Follows existing approach for reappointing work whilst working to provide temp service. Ownership of customer relationship with CP. Improvement of date available (early June 2020 current first available date) for CPs by working with end customer and Openreach

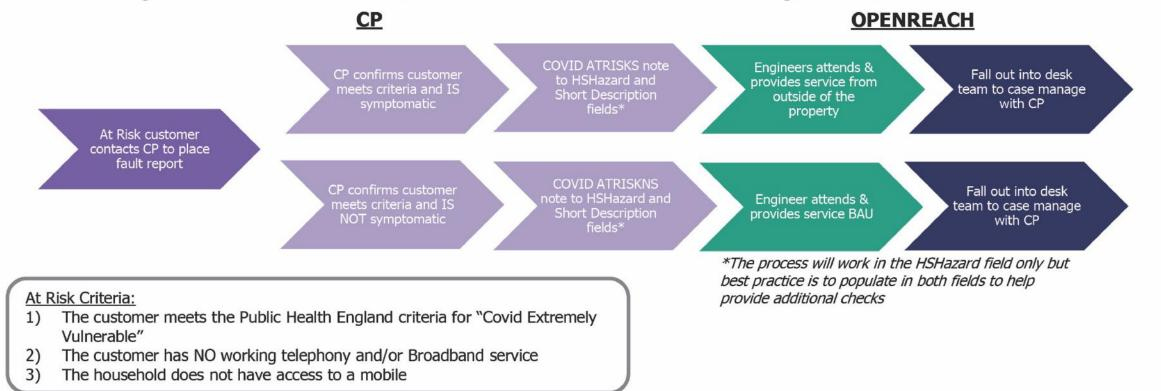
openreach

Connecting you to your network

E2E high level Repair process for dealing with customers identified as Covid At Risk



We must agree how to best handle "At Risk" customers across our organisations



Fall out process – High Risk

Field further task. Engineering Services pass to DSO to case manage

DSO contacts CP via email on a case-by-case basis CP / DSO issues alternative connectivity device ahead of reappointment Follows existing approach for reappointing work whilst working to provide temp service. Ownership of customer relationship with CP. Improvement of date available (default 21 days) for CPs by working with end customer and Openreach

CNI Covid-19 and CNI process

Critical National Infrastructure approach

Dia

O

S

X

°

Our order prioritisation approach during Covid-19 pandemic

CNI

Sectors

Processes

-

\$

去

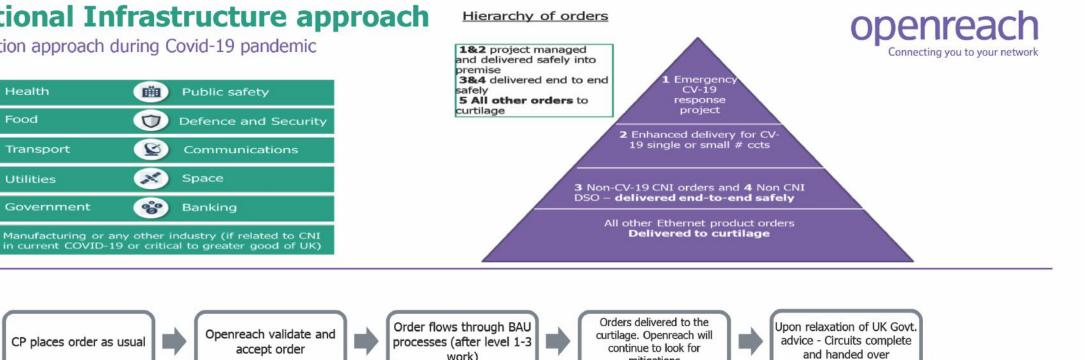
m

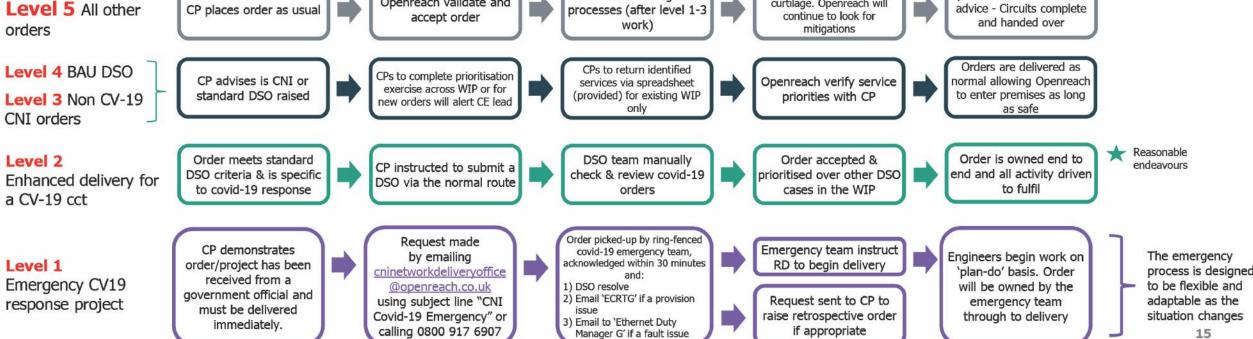
Health

Food

Transport

Government





openreach

The contents of this pack cannot be copied or reproduced in whole or in part without the written consent of Openreach. © British Telecommunications plc